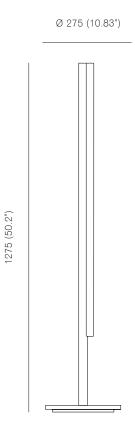
One Well-Known Sequence Aluminium 01, 2017





Bulb specifications 240V S14s opal LED tube Radium Raledina 16,5W / 1000mm Ø 29mm 1000lm / 2700K

## Product specifications

Input voltage: 120V / 240V Maximum wattage: 16,5W

Provided with  $2500 \mathrm{mm}$  cord set. Dimmer switch upon request.

Product weight: ~12kg

## Cleaning Instructions

Before cleaning, lighting fixtures must be turned off and unplugged from mains electricity. Whilst cleaning them please be extremely careful and use the white cotton gloves provided in the product box.

Black anodized satin aluminum: Use a lightly damp soft dust cloth and gently go over marks until clean. Dry it afterwards with a soft dust cloth. Make sure the product is completely dry before switching the electricity on.

Glass tube: Remove the bulb from the product. Using a lightly damp cloth, clean only the outside of the sphere and dry it with a dry soft dust cloth. Only put the glass bulb back on the product once it is fully dry.

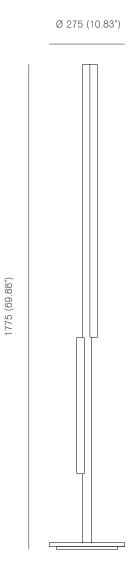
Whilst every effort is made to ensure accurate representation of product colours, finishes and dimensions, Michael Anastassiades Ltd reserves the right to alter these details without notice, in compliance with its own production needs, technological changes or in response to the current market needs. Colour swatches are for reference only; Michael Anastassiades Ltd cannot guarantee exact colour match for any product finishes.

All designs are protected under copyright law. Michael Anastassiades holds the exclusive manufacturing and distribution rights worldwide. Copying will be prosecuted.

All light fixtures in this catalogue have CE marking compliance.

One Well-Known Sequence Aluminium 0501, 2017





Bulb specifications 240V S14s opal LED tube Radium Raledina 16,5W / 1000mm Ø 29mm 1000lm / 2700K

S14s opal LED tube Radium Raledina 9W / 500mm Ø 29mm 450lm / 2700K

## Product specifications

Input voltage: 120V / 240V

Maximum wattage: 16,5W for 1000mm bulb, 9W for 500mm bulb. Provided with 2500mm cord set. Dimmer switch upon request.

Product weight: ~14kg

## Cleaning Instructions

Before cleaning, lighting fixtures must be turned off and unplugged from mains electricity. Whilst cleaning them please be extremely careful and use the white cotton gloves provided in the product box.

Black anodized satin aluminum: Use a lightly damp soft dust cloth and gently go over marks until clean. Dry it afterwards with a soft dust cloth. Make sure the product is completely dry before switching the electricity on.

Glass tube: Remove the bulb from the product. Using a lightly damp cloth, clean only the outside of the sphere and dry it with a dry soft dust cloth. Only put the glass bulb back on the product once it is fully dry.


Whilst every effort is made to ensure accurate representation of product colours, finishes and dimensions, Michael Anastassiades Ltd reserves the right to alter these details without notice, in compliance with its own production needs, technological changes or in response to the current market needs. Colour swatches are for reference only; Michael Anastassiades Ltd cannot guarantee exact colour match for any product finishes.

All designs are protected under copyright law. Michael Anastassiades holds the exclusive manufacturing and distribution rights worldwide. Copying will be prosecuted.

All light fixtures in this catalogue have CE marking compliance.

One Well-Known Sequence Aluminium -01, 2017





Bulb specifications 240V S14s opal LED tube Radium Raledina 16,5W / 1000mm Ø 29mm 1000lm / 2700K

### Product specifications

Input voltage: 120V / 240V Maximum wattage: 16,5W

Dimmable: yes
Product weight: ~ 6kg

Pendant rod length to order with maximum rod length 2000mm.

Please supply required drop length of fixture, measured from the ceiling to bottom fitting at time of order.

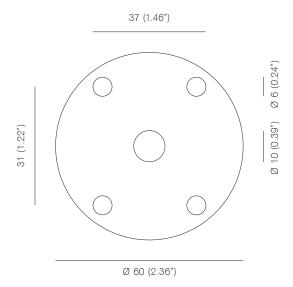
# Cleaning Instructions

Before cleaning, lighting fixtures must be turned off and unplugged from mains electricity. Whilst cleaning them please be extremely careful and use the white cotton gloves provided in the product box.

Black anodized satin aluminum: Use a lightly damp soft dust cloth and gently go over marks until clean. Dry it afterwards with a soft dust cloth. Make sure the product is completely dry before switching the electricity on.

Glass tube: Remove the bulb from the product. Using a lightly damp cloth, clean only the outside of the sphere and dry it with a dry soft dust cloth. Only put the glass bulb back on the product once it is fully dry.

#### Backplate



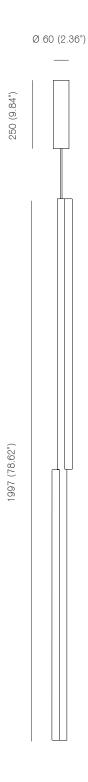
Whilst every effort is made to ensure accurate representation of product colours, finishes and dimensions, Michael Anastassiades Ltd reserves the right to alter these details without notice, in compliance with its own production needs, technological changes or in response to the current market needs. Colour swatches are for reference only; Michael Anastassiades Ltd cannot guarantee exact colour match for any product finishes.

All designs are protected under copyright law. Michael Anastassiades holds the exclusive manufacturing and distribution rights worldwide. Copying will be prosecuted.

All light fixtures in this catalogue have CE marking compliance.

One Well-Known Sequence Aluminium -0101, 2017





Bulb specifications 240V S14s opal LED tube Radium Raledina 16,5W / 1000mm Ø 29mm 1000lm / 2700K

### Product specifications

Input voltage: 120V / 240V Maximum wattage: 16,5W

Dimmable: yes Product weight: ~12kg

Pendant rod length to order with maximum rod length 2000mm.

Please supply required drop length of fixture, measured from the ceiling to bottom fitting at time of order.

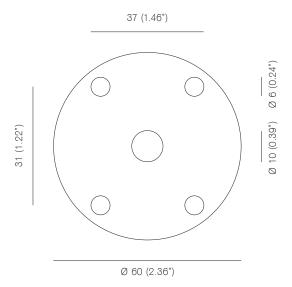
### Cleaning Instructions

Before cleaning, lighting fixtures must be turned off and unplugged from mains electricity. Whilst cleaning them please be extremely careful and use the white cotton gloves provided in the product box.

Black anodized satin aluminum: Use a lightly damp soft dust cloth and gently go over marks until clean. Dry it afterwards with a soft dust cloth. Make sure the product is completely dry before switching the electricity on.

Glass tube: Remove the bulb from the product. Using a lightly damp cloth, clean only the outside of the sphere and dry it with a dry soft dust cloth. Only put the glass bulb back on the product once it is fully dry.

## Backplate




Whilst every effort is made to ensure accurate representation of product colours, finishes and dimensions, Michael Anastassiades Ltd reserves the right to alter these details without notice, in compliance with its own production needs, technological changes or in response to the current market needs. Colour swatches are for reference only; Michael Anastassiades Ltd cannot guarantee exact colour match for any product finishes.

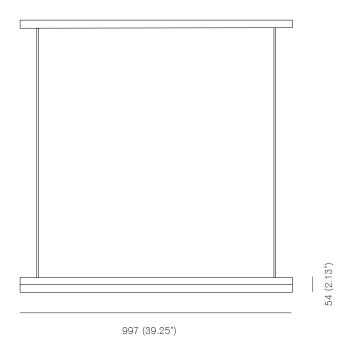
All designs are protected under copyright law. Michael Anastassiades holds the exclusive manufacturing and distribution rights worldwide. Copying will be prosecuted.

All light fixtures in this catalogue have CE marking compliance.

One Well-Known Sequence Aluminium -10, 2017



One Well-Known Sequence Aluminium -10, 2017 Black anodized satin aluminium Pendant rod length to order



Bulb specifications 240V S14s opal LED tube Radium Raledina 16,5W / 1000mm Ø 29mm 1000lm / 2700K

## Product specifications

Input voltage: 120V / 240V Maximum wattage: 16,5W

Dimmable: yes Product weight: ~10kg

Pendant rod length to order with maximum rod length 2000mm.

Please supply required drop length of fixture, measured from the ceiling to bottom fitting at time of order.

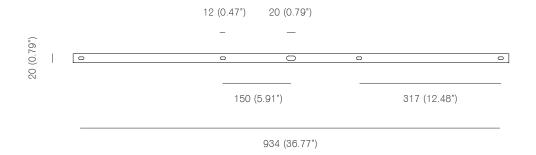
## Cleaning Instructions

Before cleaning, lighting fixtures must be turned off and unplugged from mains electricity. Whilst cleaning them please be extremely careful and use the white cotton gloves provided in the product box.

Black anodized satin aluminum: Use a lightly damp soft dust cloth and gently go over marks until clean. Dry it afterwards with a soft dust cloth. Make sure the product is completely dry before switching the electricity on.

Glass tube: Remove the bulb from the product. Using a lightly damp cloth, clean only the outside of the sphere and dry it with a dry soft dust cloth. Only put the glass bulb back on the product once it is fully dry.

## Backplate



Whilst every effort is made to ensure accurate representation of product colours, finishes and dimensions, Michael Anastassiades Ltd reserves the right to alter these details without notice, in compliance with its own production needs, technological changes or in response to the current market needs. Colour swatches are for reference only; Michael Anastassiades Ltd cannot guarantee exact colour match for any product finishes.

All designs are protected under copyright law. Michael Anastassiades holds the exclusive manufacturing and distribution rights worldwide. Copying will be prosecuted.

All light fixtures in this catalogue have CE marking compliance.