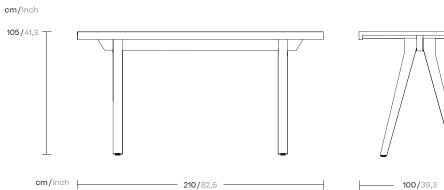
Vieques
Dining High Table
8 Guests 210 Alu Legs
by Patricia Urquiola

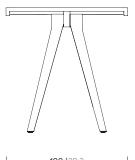
Collection Vieques

Reference KS4103100

1/2

Kettal Vieques is a collection characterised by the combination of an aluminium frame with a new and revolutionary three-dimensional fabric, Nido d"Ape, with exceptional technical features, created especially for this collection and exclusively for Kettal.







Collection Viegues Reference KS4103100

2/2

Materials

Aluminium Antioxy, Heavy Load, Resistant En-1421, Kettalize-It, Anti-Scratch, Easy Clean, Flame Retardant M1, Eco Friendly Ecoembes Recycling Process

Teak Eco-friendly, A-grade

Other Characteristics



Adjustable legs



Underporch

Maintenance

Clean with mild soap using sponge or cloth. Be gentle while cleaning, do not scrub aggressively the fabric. Once cleaned please make sure you remove soap excess.

In case of aggressive stains clean with diluted household.

clean with diluted household bleach.

Clean stains promptly. The longer it remains, more difficult will be to remove.

Once cleaned the fabric steam iron the fabric. Just use steam, be carefull NOT placeing the iron directly in the fabric it will get damage.





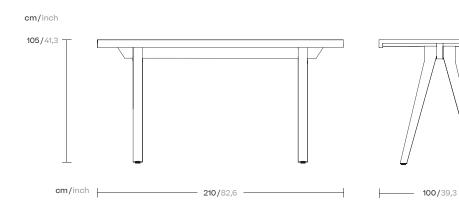
Teak

Vieques
Dining High Table
8 Guests 210 Teak Legs
by Patricia Urquiola

Collection Vieques Reference KS4103200

1/2

Kettal Vieques is a collection characterised by the combination of an aluminium frame with a new and revolutionary three-dimensional fabric, Nido d'Ape, with exceptional technical features, created especially for this collection and exclusively for Kettal.





Collection Viegues Reference KS4103200

2/2

Materials

Aluminium Antioxy, Heavy Load, Resistant En-1421, Kettalize-It, Anti-Scratch, Easy Clean, Flame Retardant M1, Eco Friendly Ecoembes Recycling Process

Teak Eco-friendly, A-grade

Other Characteristics

1

Adjustable legs



Underporch

Maintenance

bleach.

Clean with mild soap using sponge or cloth. Be gentle while cleaning, do not scrub aggressively the fabric. Once cleaned please make sure you remove soap excess. In case of aggressive stains clean with diluted household

Clean stains promptly. The longer it remains, more difficult will be to remove.

Once cleaned the fabric steam iron the fabric. Just use steam, be carefull NOT placeing the iron directly in the fabric it will get damage.



Other



Legs / Table Top Colour Options

Teak