


BALL LIGHT SMALL PENDANT ROD, 2008

Polished Brass.
Pendant rod length to order.

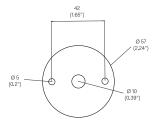
CE

OVERALL DIMENSIONS



BACKPLATE DIMENSIONS

Mounting screws not included 5mm countersunk screw recommended



MATERIALS AND FINISHES



MA-BLS-CRP-PBR Polished Brass

BULB SPECIFICATIONS

G9 2W LED Bulb 250lm / 2700K

PRODUCT SPECIFICATIONS

Input voltage: 120V / 240V Maximum wattage: 5W 120V / 240V dimmable LED triac Product weight: 2kg

Please supply required drop length of fixture, measured from the ceiling to bottom fitting at

time of order.

Minimum total drop length 210mm. Maximum total drop length 2090mm.

Please allow 25mm tolerance of drop length.

120V version supplied with paintable junction box cover.

CLEANING INSTRUCTIONS

Before cleaning, lighting fixtures must be turned off and unplugged from mains electricity. Whilst cleaning please take care and use the gloves provided.

Polished brass: As the item is unlacquered it will naturally oxidise and darken. Upon touching the items without gloves, fingerprints are likely to occur and leave marks. Use a good quality brass cleaning liquid and follow the product instructions using the extra soft dust cloth. Do not apply pressure on persistent marks. Remove them using repeated gentle motions and by reapplying the brass cleaning liquid.

Opaline Glass: Remove the opaline glass from the product. Using a lightly damp cloth, clean only the outside of the sphere. Only put the glass sphere back on the product once it is fully dry.




BALL LIGHT LARGE PENDANT ROD, 2008

Polished Brass. Pendant rod length to order.

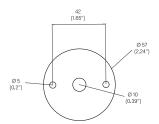
CE

OVERALL DIMENSIONS



BACKPLATE DIMENSIONS

Mounting screws not included 5mm countersunk screw recommended



MATERIALS AND FINISHES



MA-BLL-CRP-PBR Polished Brass

BULB SPECIFICATIONS

G9 3.5W LED Bulb 330lm / 2700K

PRODUCT SPECIFICATIONS

Input voltage: 120V / 240V Maximum wattage: 20W 120V / 240V dimmable LED triac Product weight: 3kg

Please supply required drop length of fixture, measured from the ceiling to bottom fitting at time of order.

Minimum total drop length 260mm. Maximum total drop length 2125mm.

Please allow 25mm tolerance of drop length.

120V version supplied with paintable junction box cover.

CLEANING INSTRUCTIONS

Before cleaning, lighting fixtures must be turned off and unplugged from mains electricity. Whilst cleaning please take care and use the gloves provided.

Polished brass: As the item is unlacquered it will naturally oxidise and darken. Upon touching the items without gloves, fingerprints are likely to occur and leave marks. Use a good quality brass cleaning liquid and follow the product instructions using the extra soft dust cloth. Do not apply pressure on persistent marks. Remove them using repeated gentle motions and by reapplying the brass cleaning liquid.

Opaline Glass: Remove the opaline glass from the product. Using a lightly damp cloth, clean only the outside of the sphere. Only put the glass sphere back on the product once it is fully dry.