design - Studio INCLASS



PLANIA BENCH is a versatile collection of individual and modular benches characterized by a linear, elegant and timeless design. A collection that combines functionality, flexibility and design. PLANIA benches are available in a wide range of sizes, with or without backrest, and can be built with different types of legs. For full functionality, the collection offers a series of connecting tables that allow the configuration of multiple shapes and combinations, facilitating their integration into all types of environments and spaces.

ECOLOGY

Product environmental data sheet <u>+info</u>

INCLASS production processes are certified according to environmental ISO 14001 quality standards and are carried out through the reduction of waste and energy consumption in order to minimise any impact on the environment.

ISO 14001 certificate <u>+info</u>

QUALITY STANDARDS

ISO 9001 certificate +info

The quality management system of INCLASS is certified in accordance with ISO 9001 in all the design, manufacturing and sales procedures of its products.

UNE EN 16139:2013vc2015

INCLASS products have been extensively tested to exceed industry testing standards at AIDIMME. AIDIMME is member of the European network INNOVAWOOD and its testing laboratories are accredited by ENAC.

WARRANTY

5 years

FINISHES

Finishes book +info

Upholstery: All fabrics and leathers indicated in the finishes book.

Steel legs



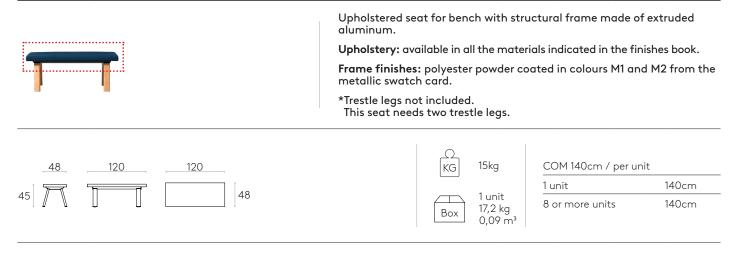
Wooden legs



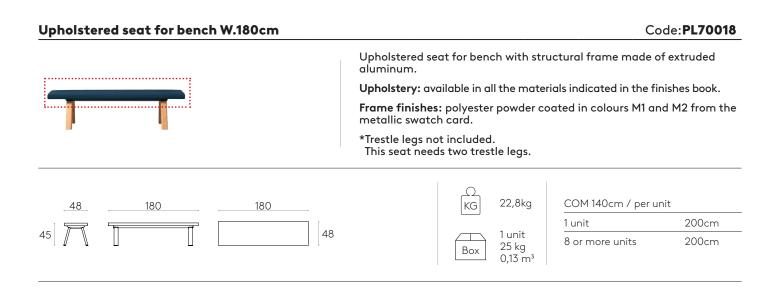


Upholstered seat for bench W.120cm

Code:**PL70012**

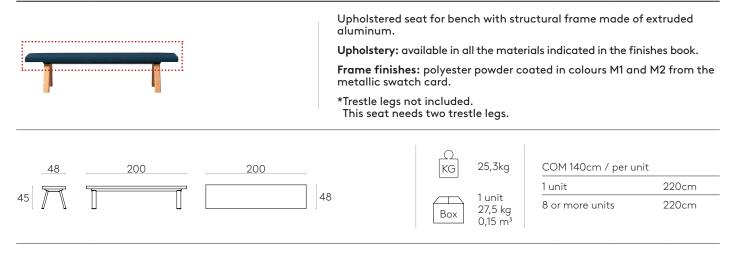


Upholstered seat for bench W.160cm	Code: PL70016		
	Upholstered seat for bench with structural frame made of extruded aluminum.		
	Upholstery: available in all the materials indicated in the finishes book. Frame finishes: polyester powder coated in colours M1 and M2 from the metallic swatch card.		
	*Trestle legs not included. This seat needs two trestle legs.		
	∩ KG 20,3kg COM 140cm / per unit		
	1 unit 180cm		
	1 unitBox22,5 kg0,12 m³		

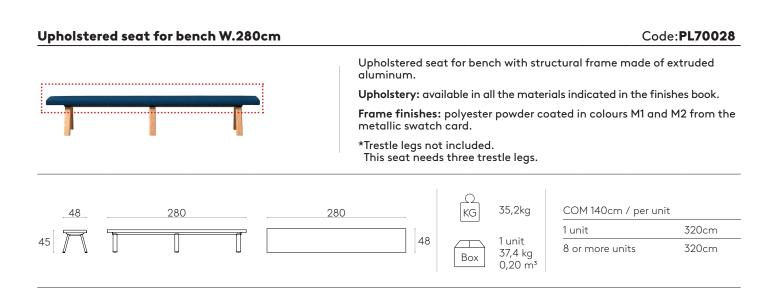


Upholstered seat for bench W.200cm

Code:**PL70020**

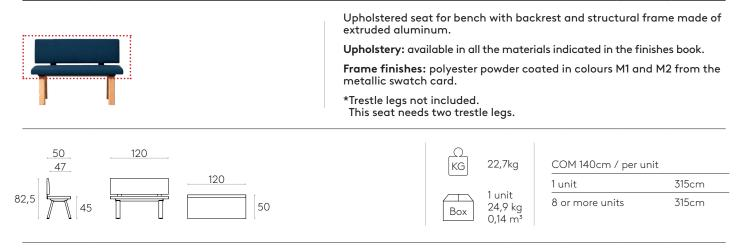


Upholstered seat for bench W.240cm Code: PL70024 Upholstered seat for bench with structural frame made of extruded aluminum. Upholstery: available in all the materials indicated in the finishes book. Frame finishes: polyester powder coated in colours M1 and M2 from the metallic swatch card. *Trestle legs not included. This seat needs two trestle legs. Ω 29,9kg 48 240 240 KG COM 140cm / per unit 1 unit 260cm 48 45 1 unit 8 or more units 260cm 32,1 kg Box 0,17 m³



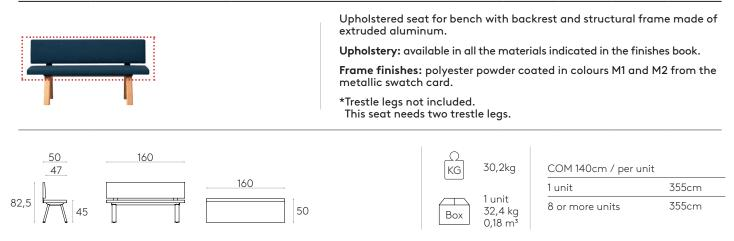
Upholstered seat for bench with backrest W.120cm

Code:**PL70212**



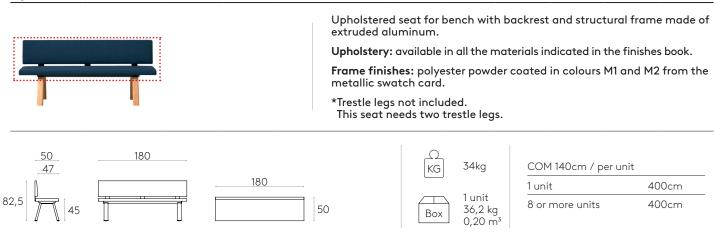
Upholstered seat for bench with backrest W.160cm

Code: PL70216



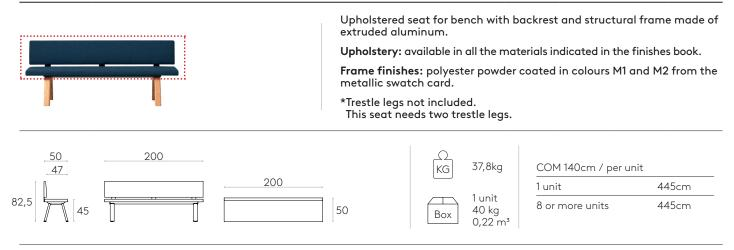
Upholstered seat for bench with backrest W.180cm

Code:**PL70218**



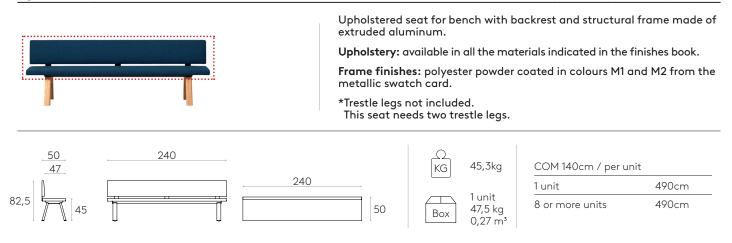
Upholstered seat for bench with backrest W.200cm

Code:**PL70220**




Upholstered seat for bench with backrest W.240cm

Code: PL70224



Upholstered seat for bench with backrest W.280cm

Code:**PL70228**

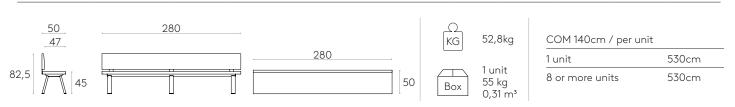


Upholstered seat for bench with backrest and structural frame made of extruded aluminum.

Upholstery: available in all the materials indicated in the finishes book.

 $\ensuremath{\textit{Frame finishes:}}\xspace$ powder coated in colours M1 and M2 from the metallic swatch card.

*Trestle legs not included. This seat needs three trestle legs.



PRODUCT DATA SHEET

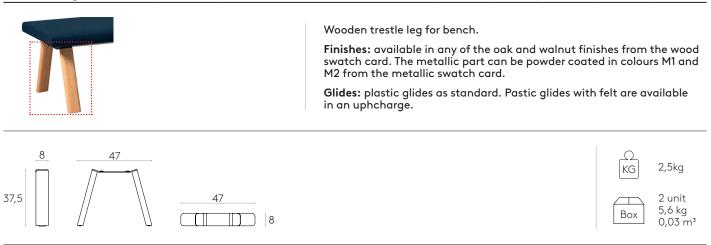
PLANIA BENCH

Aluminum leg

Code:**PL80100**



Wooden leg



Trestle aluminum legs with cable way out

Code:**PL80120**

Code: PL20110



Trestle leg with cable way out for bench made of extruded aluminum. **Finishes:** polyester powder coated in colours M1 and M2 from the metallic swatch card.

Glides: plastic glides as standard. Pastic glides with felt are available in an uphcharge.



CONNECTING ACCESSORIES

Connecting frame

Code: PL80300

KG

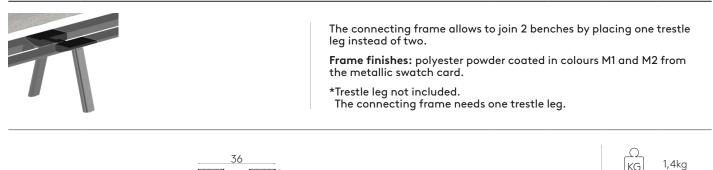
Box

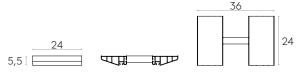
1 unit

1,6 kg

Code: PL91802

0,01 m³

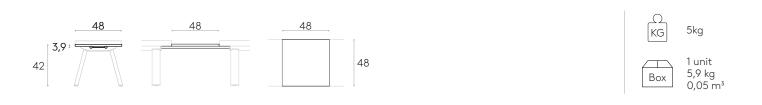




Connecting top (2 ways 180°)

Wooden connecting table with structural steel frame. It allows connecting two benches. Top finishes: available in oak and walnut veneer in any of the finishes, in solid HPL, solid FENIX® from the tabletops swatch card.

Frame finishes: polyester powder coated in colours M1 and M2 from the metallic swatch card.



Connecting top (3 ways 90°)

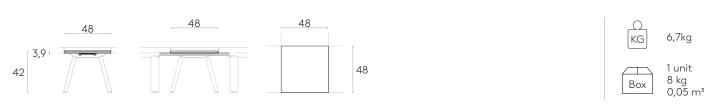
Code: PL90903



Wooden connecting table with structural steel frame. It allows connecting three benches. Top finishes: available in oak and walnut veneer in any of the finishes, in solid HPL,

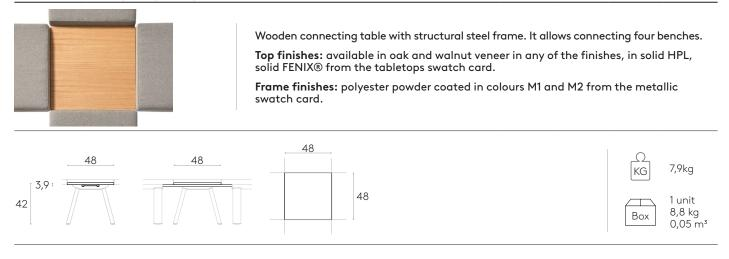
solid FENIX® from the tabletops swatch card.

Frame finishes: polyester powder coated in colours M1 and M2 from the metallic swatch card.



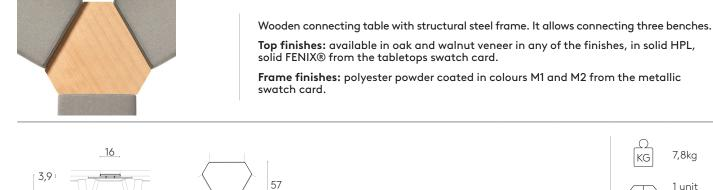
Connecting top (4 ways 90°)

Code: PL90904



Connecting top (3 ways 120°)

Code: PL91203





Corner connecting top 90° (2 ways) Code: PL90902 Wooden connecting table with structural steel frame. It allows connecting two benches in a 90° angle. Top finishes: available in oak and walnut veneer in any of the finishes, in solid HPL, solid FENIX® from the tabletops swatch card. Frame finishes: polyester powder coated in colours M1 and M2 from the metallic swatch card. \bigcirc 53 53 6,1kg KG 3.9 1 unit 53 Т 42 7 kg

42


0,05 m³

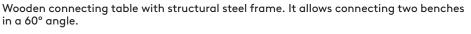
Box

Corner connecting top 60° (2 ways)

PLANIA BENCH

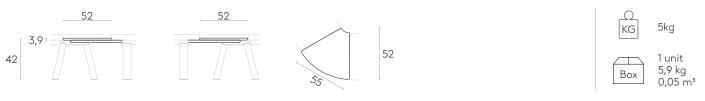
Code:**PL90602**





Top finishes: available in oak and walnut veneer in any of the finishes, in solid HPL, solid FENIX® from the tabletops swatch card.

Frame finishes: polyester powder coated in colours M1 and M2 from the metallic swatch card.

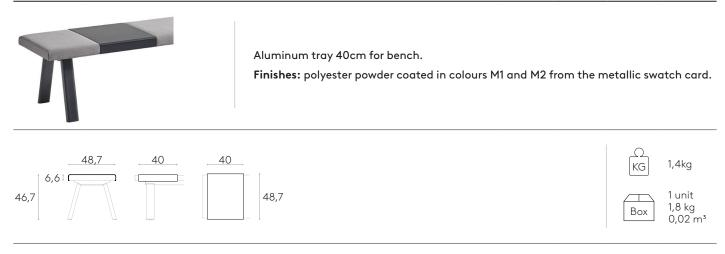


End table top		Code: PL92000
	Wooden end table with structural steel frame.	
	Top finishes: available in oak and walnut veneer in solid FENIX® from the tabletops swatch card.	any of the finishes, in solid HPL,
	Frame finishes: polyester powder coated in colours swatch card.	s M1 and M2 from the metallic
4820	_20_	∩ [KG] 2,7kg
42	48	Box 1 unit 3,1 kg 0,02 m ³

Side table (detachable) Code: PL93000 Auxiliar detaclable table with 44x30cm tabletop and structural frame made of steel. Top finishes: available in oak and walnut veneer in any of the finishes, in solid HPL, solid FENIX® from the tabletops swatch card. Frame inishes: polyester powder coated in colours M1 and M2 from the metallic swatch card. 30 40 Ω 3,5kg KG 31,5 40 65,5 1 unit Box 4,1 kg 30 0,05 m³

Aluminum seat tray

Code:**PL94000**



OPTIONAL ITEMS & ACCESSORIES

	Code	Item
T	PL80210EL	Power box with 2 schuko plugs. (Upcharge) (Includes 2,6m cable and wireland female).
	PL80210OP	Set of felt glides for aluminum legs. ML01. (Upcharge)
	PL802000P	Set of felt glides for wooden legs. WL01. (Upcharge)
	ELC0030EL	Wireless induction charger Ø80mm. (Includes 2m cable, transformer not included).
	ELC0040EL	USB charger with 2 ports Ø30mm. (Includes 1,5m cable with schuko transformer).
	ELC0050EL	On top schuko socket Ø60mm. (Includes wireland female, cable and socket not included).